

### NOTES:

- 1. APPLY CONTINUOUS SILICONE CAULK AT BLANKET END FLASHING (SUPPLIED BY JOINTMASTER).
- 2. RATED SUBSTRATE MUST BE IN COMPLIANCE WITH UL ASSEMBLY REQUIREMENTS (BY OTHERS)
- 3. STANDARD JOINT SIZE VARIES BY HOURLY RATING
- 4. FLOOR SYSTEM CAN BE USED ON ROOFS

# Part # Designation

	Movment % FL- =50% FL80- =80%	HR Rating <u>1,2,</u> or <u>3</u>	Flange <u>T</u> op Inside Bottom	Type <u>M</u> ount- <u>W</u> aterguard-	Standard Joint Sizes <u>4</u> thru <u>24</u>	Project Condition  FL = Floor/Floor FW = Floor/Wall WL = Wall/Wall WC = Wall/Corner
Example	FL-	2	Т	W-	10	FL

FINISH:

PROJECT:

CUSTOMER:

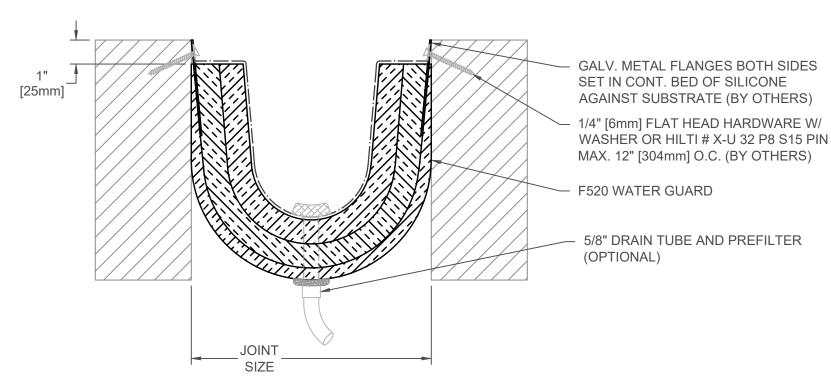
LOCATION:

APPLICATION -F520 WATER GUARD FIRE BLANKET TOP MOUNT FLOOR/FLOOR & WALL/WALL DATE: 2-10-16

SCALE: 1:4

DOC: CADJM.182/R5





#### NOTES:

- 1. APPLY CONTINUOUS SILICONE CAULK AT BLANKET END FLASHING (SUPPLIED BY JOINTMASTER). 2. RATED SUBSTRATE MUST BE IN
- COMPLIANCE WITH UL ASSEMBLY REQUIREMENTS (BY OTHERS)
  3. STANDARD JOINT SIZE VARIES
- BY HOURLY RATING
- 4. FLOOR SYSTEM CAN BE USED ON ROOFS

## Part # Designation

	Movment % <u>FL-</u> =50% <u>FL80-</u> =80%	HR Rating <u>1,2,</u> or <u>3</u>	_ '	Type <u>M</u> ount- <u>W</u> aterguard-	Standard Joint Sizes <u>4</u> thru <u>24</u>	Project Condition  FL= Floor/Floor FW= Floor/Wall WL= Wall/Wall WC= Wall/Corner
Example	FL-	2	I	W-	10	FL

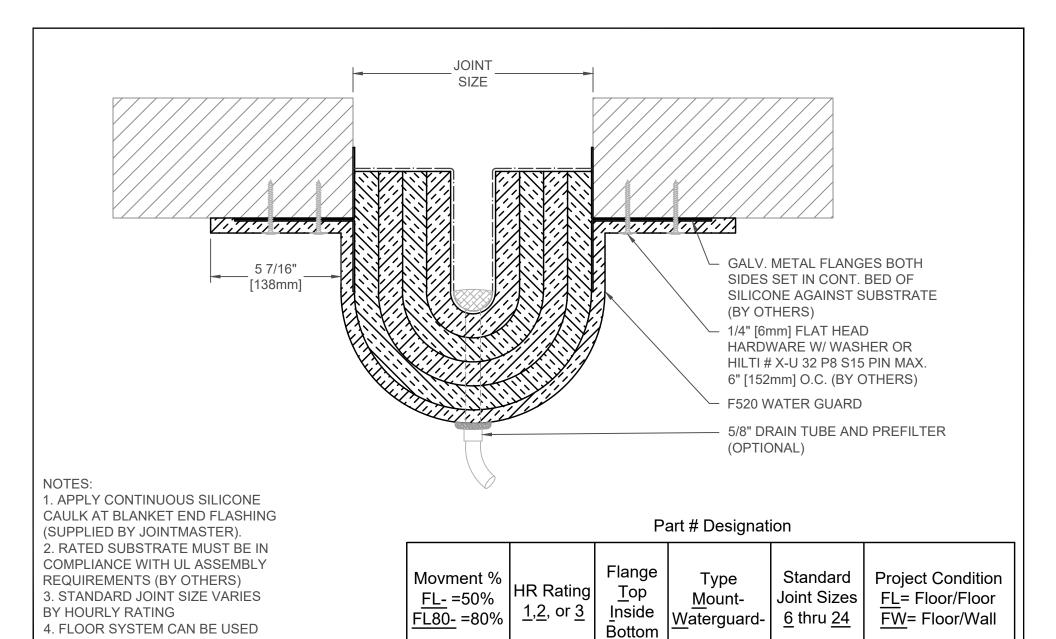
FINISH:
PROJECT:
CUSTOMER:
LOCATION:

APPLICATION -F520 WATER GUARD FIRE BLANKET INSIDE MOUNT FLOOR/FLOOR & WALL/WALL DATE: 2-10-16

SCALE: 1:4

DOC: CADJM.182/R5





FINISH:

PROJECT:

CUSTOMER:

LOCATION:

ON ROOFS

APPLICATION -F520 WATER GUARD FIRE BLANKET BOTTOM MOUNT FLOOR/FLOOR & CEILING/CEILING

2

В

FL-

Example

DATE: 2-10-16

SCALE: 1:4

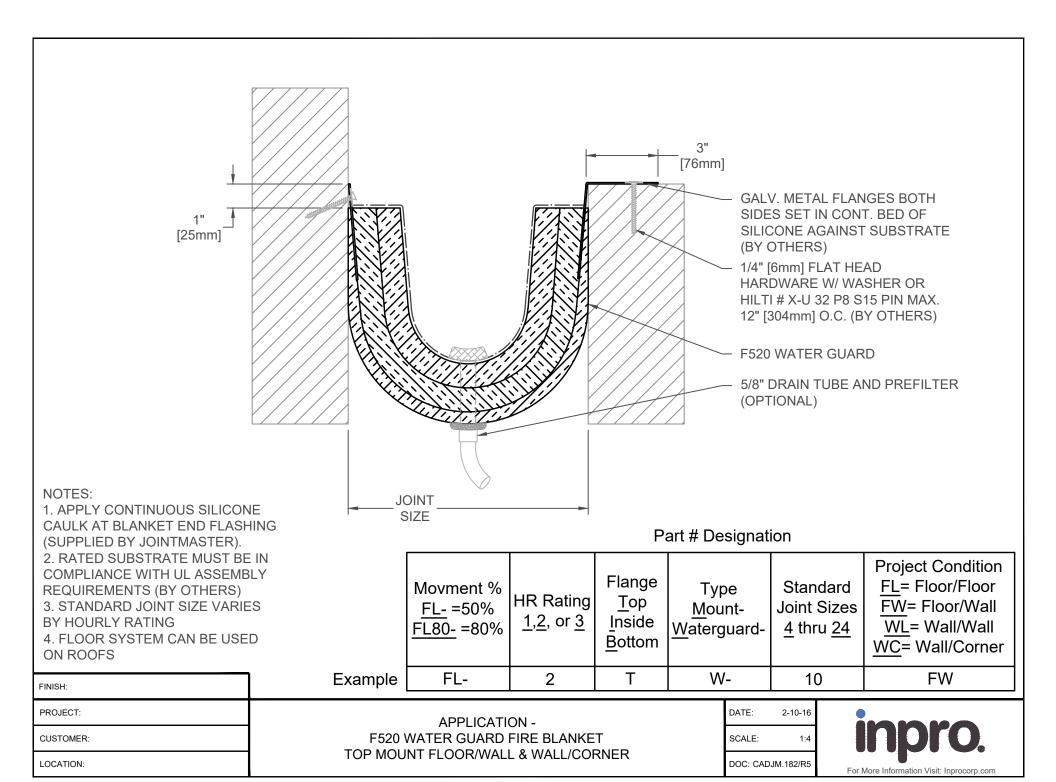
DOC: CADJM.182/R5

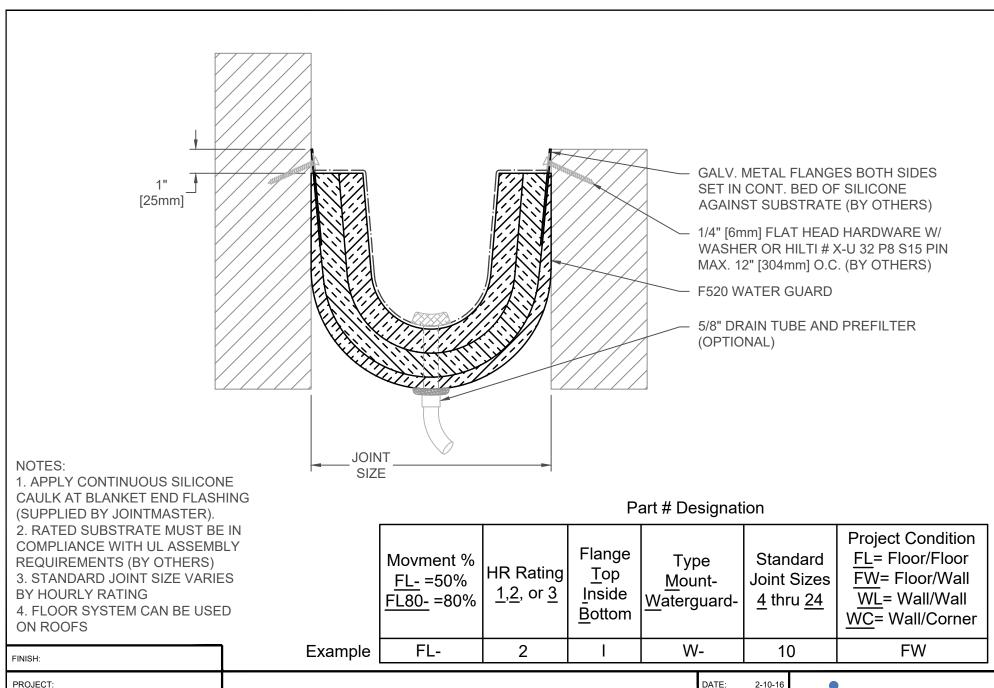
10

W-



FL





APPLICATION -F520 WATER GUARD FIRE BLANKET INSIDE MOUNT FLOOR/WALL & WALL/CORNER

CUSTOMER:

LOCATION:

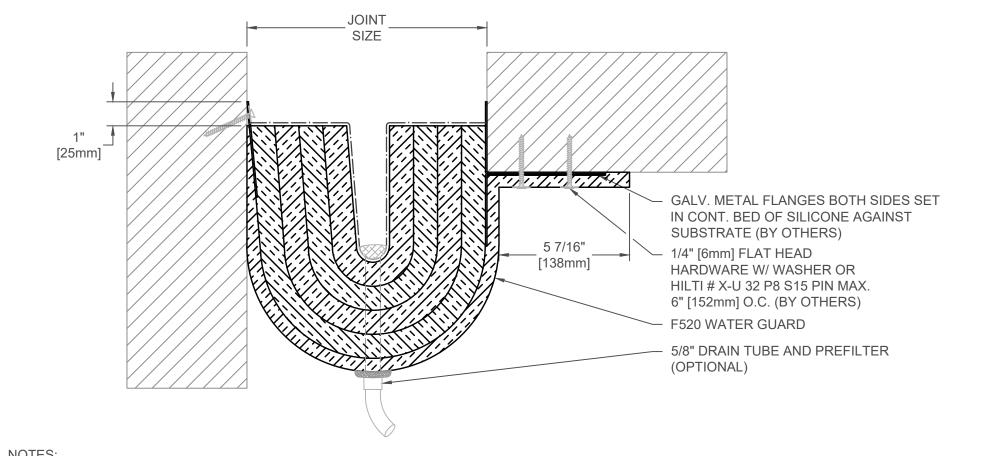
DATE: 2-10-16

SCALE: 1:4

DOC: CADJM.182/R5

INDFO.

For More Information Visit: Inprocorp.com



#### NOTES:

- 1. APPLY CONTINUOUS SILICONE CAULK AT BLANKET END FLASHING (SUPPLIED BY JOINTMASTER). 2. RATED SUBSTRATE MUST BE IN COMPLIANCE WITH UL ASSEMBLY REQUIREMENTS (BY OTHERS) 3. STANDARD JOINT SIZE VARIES BY HOURLY RATING
- 4. FLOOR SYSTEM CAN BE USED **ON ROOFS**

### Part # Designation

	Movment % <u>FL-</u> =50% <u>FL80-</u> =80%	HR Rating <u>1,2,</u> or <u>3</u>	Flange <u>T</u> op Inside Bottom	Type <u>M</u> ount- <u>W</u> aterguard-	Standard Joint Sizes <u>6</u> thru <u>24</u>	Project Condition <u>FL</u> = Floor/Floor <u>FW</u> = Floor/Wall
Example	FL-	2	В	W-	10	FW

FINISH: PROJECT: CUSTOMER: LOCATION:

**APPLICATION -**F520 WATER GUARD FIRE BLANKET BOTTOM MOUNT FLOOR/WALL & CEILING/WALL DATE: 2-10-16 SCALE: DOC: CADJM.182/R5

