

797L-G01-100LP

JOINT WIDTH		MOVEMENT ±			
		HORIZONTAL		VERTICAL	
US	mm	US	mm	US	mm
4"	102	2"	51	1"	25

FINISH: HOT DIPPED GALV.

PROJECT:

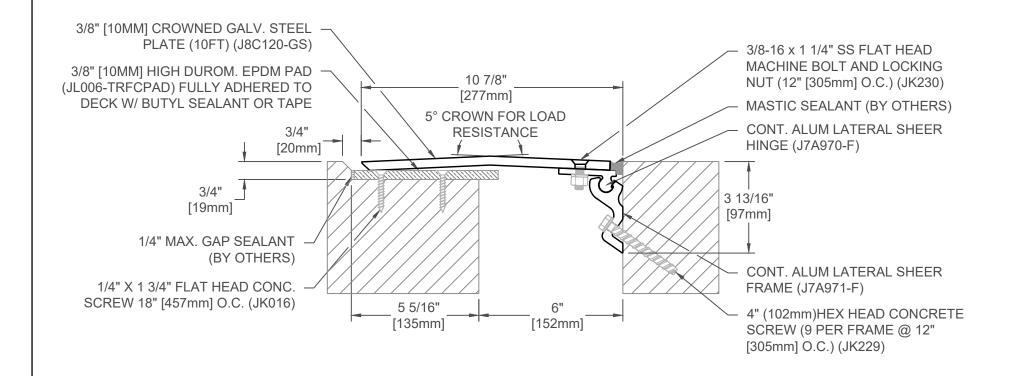
CUSTOMER:

LOCATION:

APPLICATION - HEAVY DUTY
SEISMIC LATERAL SHEAR FLUSH MOUNT
FLOOR TO FLOOR SYSTEM

DATE:	7/24/19
SCALE:	1:4
DOC: CAD	JM.212/R2





797L-G01-150LP

JOINT WIDTH		MOVEMENT ±			
JOHNI WIDIN		HORIZONTAL		VERTICAL	
US	mm	US	mm	US	mm
6" 152		3"	75	1"	25

FINISH: HOT DIPPED GALV.

PROJECT:

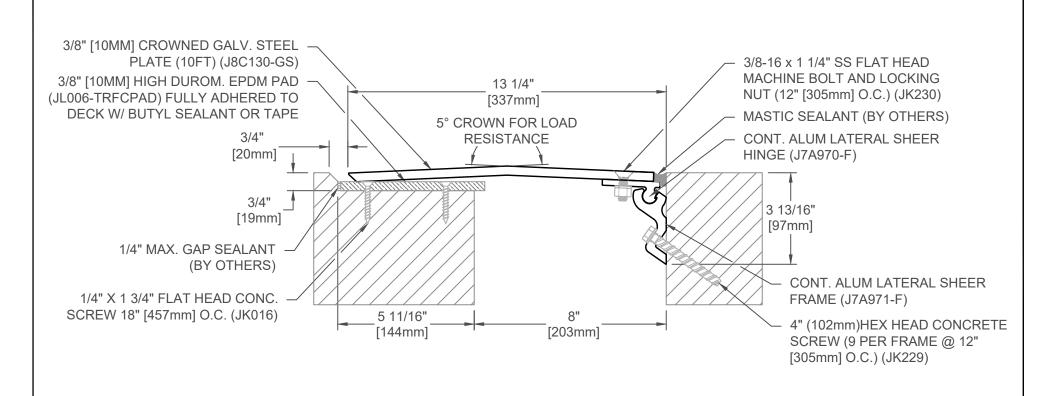
CUSTOMER:

LOCATION:

APPLICATION - HEAVY DUTY
SEISMIC LATERAL SHEAR FLUSH MOUNT
FLOOR TO FLOOR SYSTEM

DATE:	7/24/19
SCALE:	1:4
DOC: CADJN	Л.212/R2





797L-G01-200LP

JOINT WIDTH		MOVEMENT ±			
JOHNI WIDIN		HORIZONTAL		VERTICAL	
US	mm	US	mm	US	mm
8" 203		4"	102	1"	25

FINISH: HOT DIPPED GALV.

PROJECT:

CUSTOMER:

LOCATION:

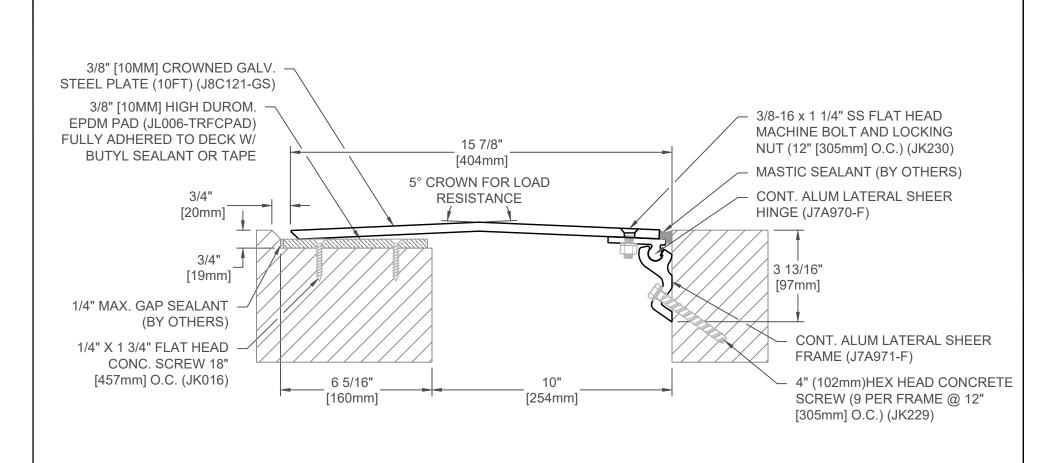
APPLICATION - HEAVY DUTY
SEISMIC LATERAL SHEAR FLUSH MOUNT
FLOOR TO FLOOR SYSTEM

DATE: 9-23-20

SCALE: 1:4

DOC: CADJM.212/R2





797L-G01-250LP

JOINT WIDTH		MOVEMENT ±			
JOHNI WIDIN		HORIZONTAL		VERTICAL	
US	mm	US	mm	US	mm
10" 254		5"	127	1"	25

FINISH: HOT DIPPED GALV.

PROJECT:

CUSTOMER:

LOCATION:

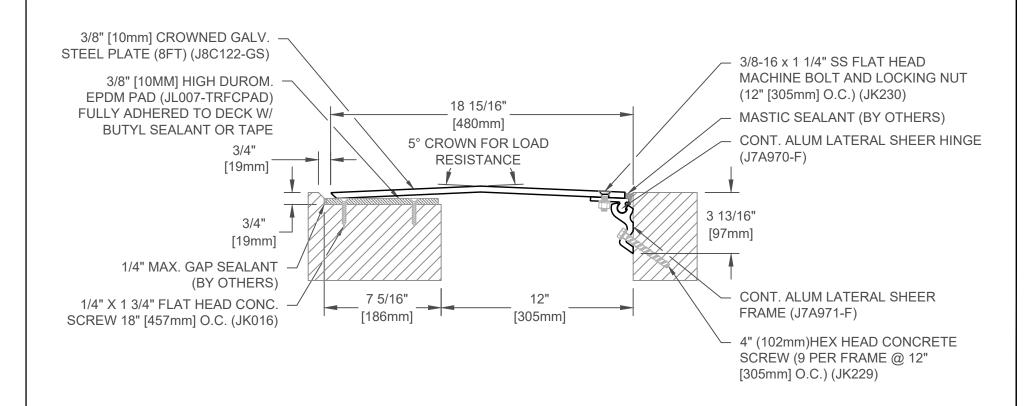
APPLICATION - HEAVY DUTY
SEISMIC LATERAL SHEAR FLUSH MOUNT
FLOOR TO FLOOR SYSTEM

DATE: 9-23-20

SCALE: 1:4

DOC: CADJM.212/R2





797L-G01-300LP

JOINT WIDTH		MOVEMENT ±			
JOHNI WIDIN		HORIZONTAL		VERTICAL	
US	S mm		mm	US	mm
12"	305	6"	152	1"	25

FINISH: HOT DIPPED GALV.

PROJECT:

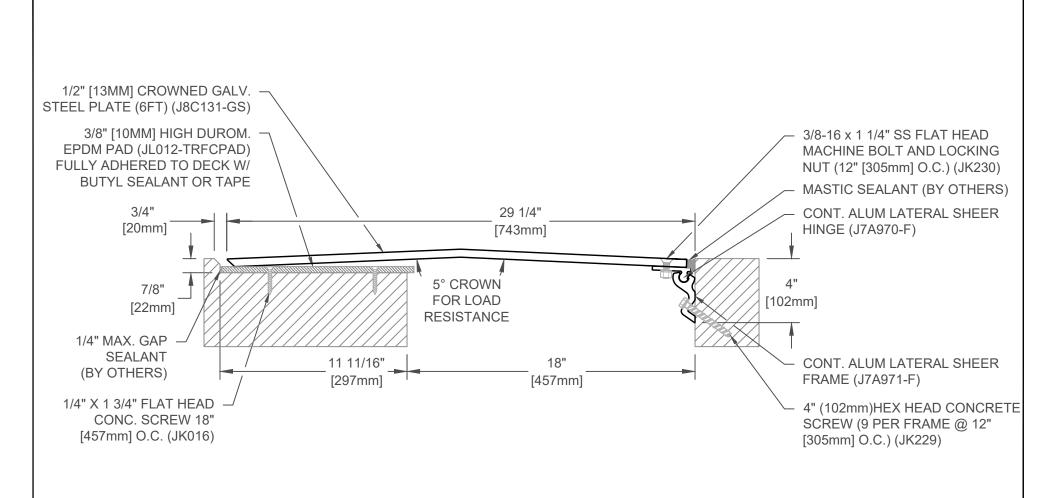
CUSTOMER:

LOCATION:

APPLICATION - HEAVY DUTY
SEISMIC LATERAL SHEAR FLUSH MOUNT
FLOOR TO FLOOR SYSTEM

DATE:	9-24-20
SCALE:	1:6
DOC: CAI	DJM.212R2





797L-G01-450LP

JOINT WIDTH		MOVEMENT ±			
JOHNI WIDIH		HORIZONTAL		VERTICAL	
US mm		US	mm	US	mm
18"	457	9"	229	1"	25

PROJECT:

CUSTOMER:

FINISH: HOT DIPPED GALV.

LOCATION:

APPLICATION - HEAVY DUTY
SEISMIC LATERAL SHEAR FLUSH MOUNT
FLOOR TO FLOOR SYSTEM

DATE: 9-24-20 SCALE: 1:6

DOC: CADJM.212R2



