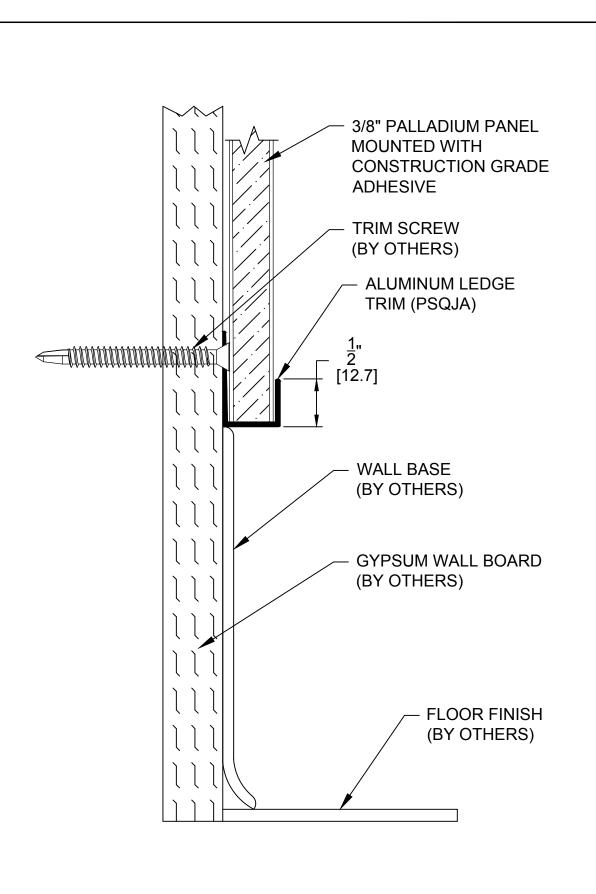


PALLADIUM SQUARE EDGE PANEL LEDGE TRIM (VERTICAL)



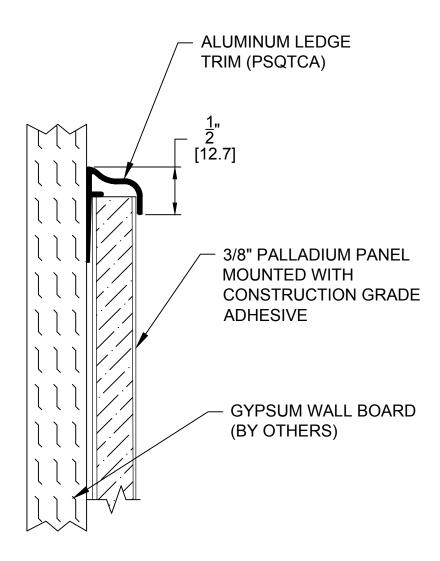




| | DATE: | March,2014 |
|---|---------------------|------------|
| • | SCALE | 1:1 |
| | DOC.CADIPC.215/rev1 | |

PALLADIUM SQUARE EDGE PANEL LEDGE TRIM



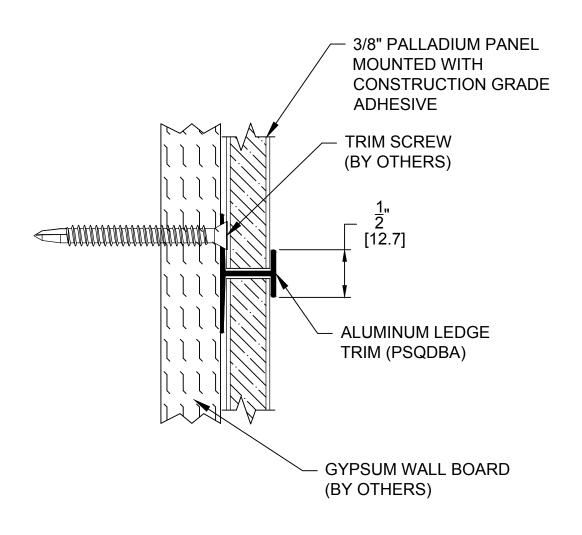




| DATE: | March,2014 |
|---------------------|------------|
| SCALE | 1:1 |
| DOC.CADIPC.215/rev1 | |

PALLADIUM SQUARE EDGE PANEL PARTIAL HEIGHT TRIM



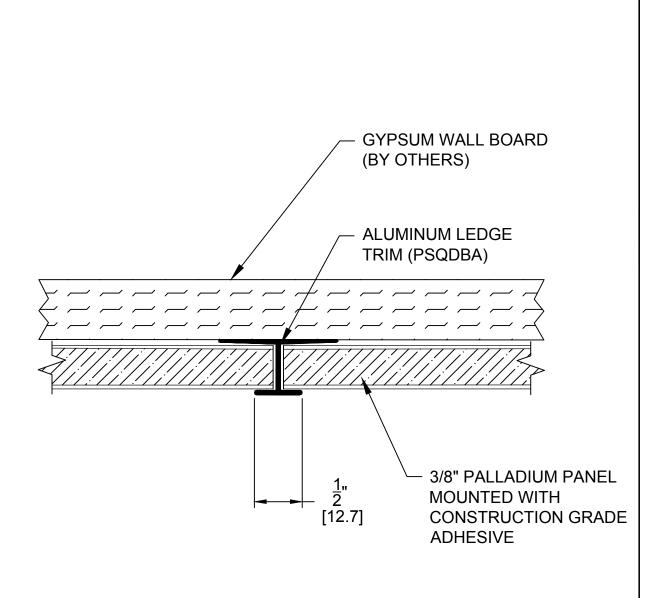




| I | DATE: | March,2014 |
|---|---------------------|------------|
| ١ | SCALE | 1:1 |
| I | DOC.CADIPC.215/rev1 | |

PALLADIUM SQUARE EDGE PANEL DIVIDER BAR TRIM (HORIZONTAL)



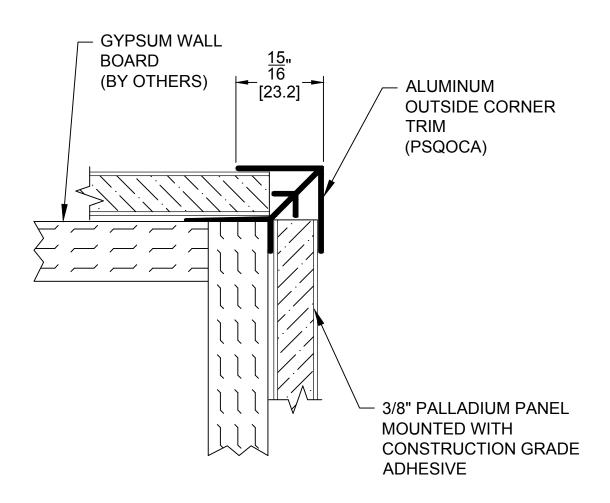


DOOR + WALL PROTECTION SYSTEMS



PALLADIUM SQUARE EDGE PANEL DIVIDER BAR TRIM (VERTICAL)



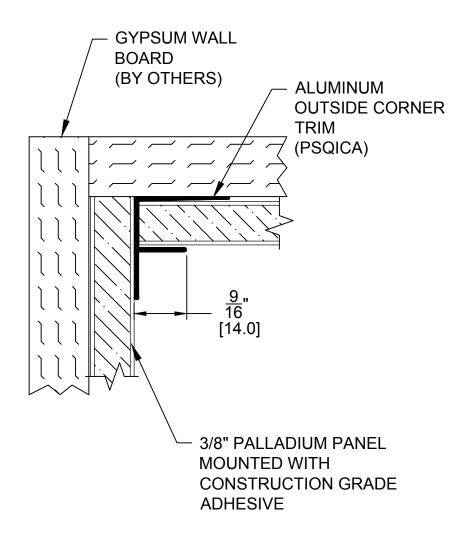


DOOR + WALL PROTECTION SYSTEMS

| DATE: | March,2014 |
|---------------------|------------|
| SCALE | 1:1 |
| DOC.CADIPC.215/rev1 | |

PALLADIUM SQUARE EDGE PANEL OUTSIDE CORNER TRIM







| | DATE: | March,2014 |
|---|---------------------|------------|
| • | SCALE | 1:1 |
| | DOC.CADIPC.215/rev1 | |

PALLADIUM SQUARE EDGE PANEL INSIDE CORNER TRIM

